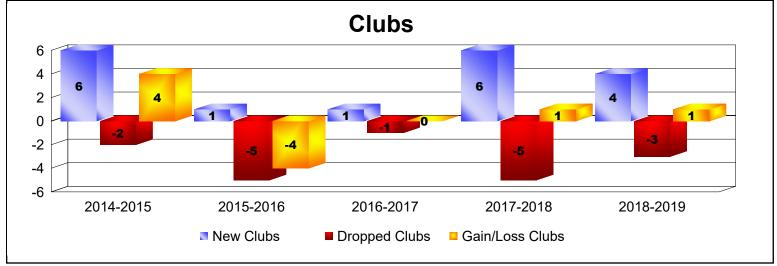
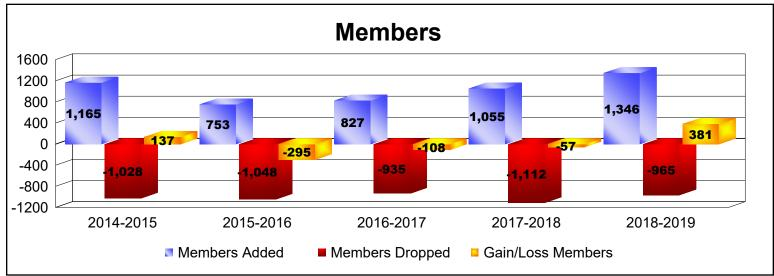
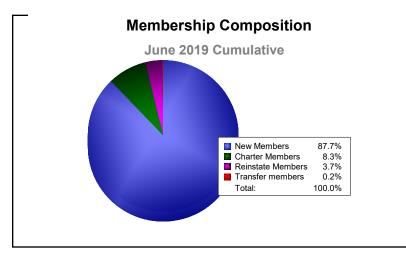
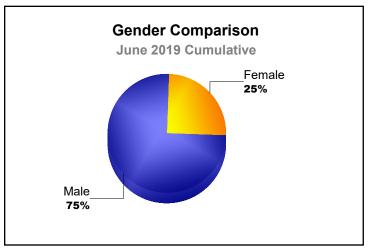
District 354 B As of June 2019 Cumulative

| Year | New Clubs | Dropped Clubs | Gain/ Loss Clubs | New Members | Charter Members | Reinstate Members | Transfer Members | Total Member Added | Total Members Dropped | Gain/ Loss Members |
|-----------|--------------|------------------|------------------------|----------------|--------------------|----------------------|---------------------|--------------------------|-----------------------------|--------------------------|
| 2014-2015 | 6 | -2 | 4 | 886 | 250 | 21 | 8 | 1165 | -1028 | 137 |
| 2015-2016 | 1 | -5 | -4 | 690 | 34 | 23 | 6 | 753 | -1048 | -295 |
| 2016-2017 | 1 | -1 | 0 | 739 | 39 | 46 | 3 | 827 | -935 | -108 |
| 2017-2018 | 6 | -5 | 1 | 815 | 166 | 68 | 6 | 1055 | -1112 | -57 |
| 2018-2019 | 4 | -3 | 1 | 1181 | 112 | 50 | 3 | 1346 | -965 | 381 |
| Average | 4 | -3 | 0 | 862 | 120 | 42 | 5 | 1029 | -1018 | 12 |









MBR0065 Page 1 of 1 10/23/2019 1:29:18PM